OUR BALUSTRADE RANGE

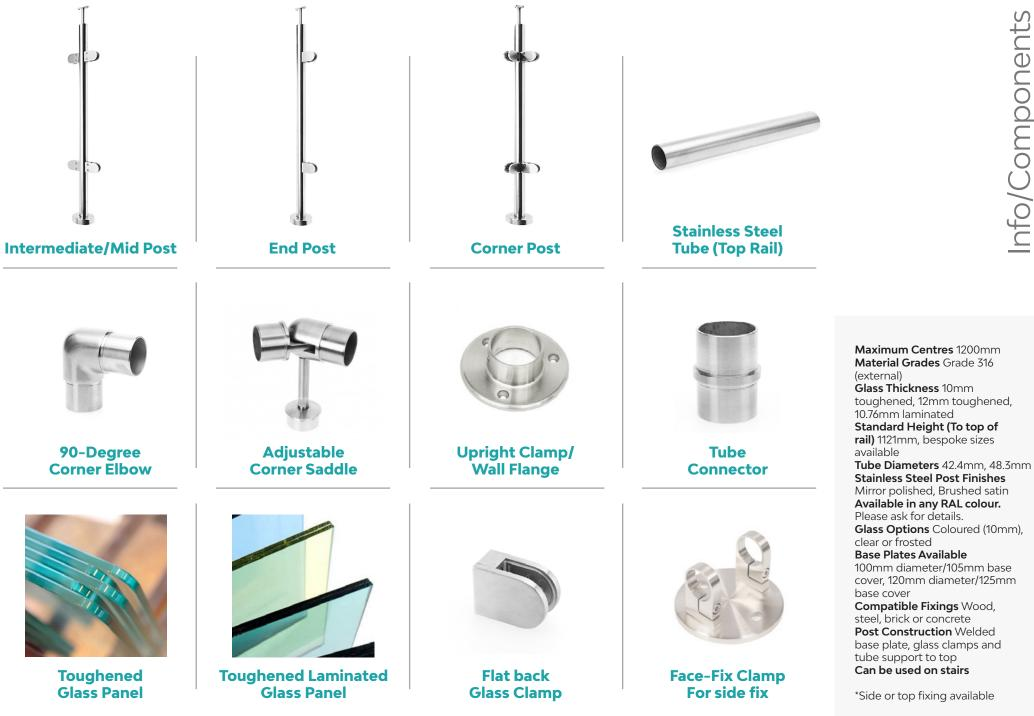
Systems:

Professional Balustrade Elegance Balustrade Wire Rope Balustrade Eternity Balustrade Glass Divider Protective Screens On-Level Balustrade Juliet Balconies Skyforce Balconies Button Systems Canopies




PROFESSIONAL Glass Balustrade System





ELEGANCE Glass Balustrade System






Glass Thickness 10mm toughened,12mm toughened,10.76mm laminated Can be used on stairs

WIRE ROPE Balustrade System





Maximum Centres 1200mm -1500mm Material Grades Grade 316 (external) Standard Row Volume 5. More or less rows available, prices will vary Standard Height (To top of rail) 1100mm Tube Diameters 42.4mm, 48.3mm **Stainless Steel Post Finishes** Mirror polished, Brushed satin. Available in any RAL colour. Please ask for details. **Base Plates Available** 100mm diameter/105mm base cover, 120mm diameter/125mm base cover Compatible Fixings Wood, steel, brick or concrete Post Construction Welded base plate, glass clamps and tube support to top Wire Thickness 4mm

This system does not comply to building regulations. Please consult your building inspector.

*Side or top fixing available

GLASS DIVIDER Protective Screens



At SHS Products we are designing solutions to support those visiting, and working in, office and retail environments. Delivering the feel of comfort and protection without creating dark isolating spaces.

Made to measure Glass Protection Screens are a strong and desirable alternative to Perspex.

Our Toughened Safety Glass and Stainless-Steel Clamp screen is hygienic, easy cleaning, durable and attractive.

This bespoke solution creates a permanent replacement for traditional dividing screens and is available in a range of finishes.

Specifications:

- 8mm Toughened Safety Glass
- Clear Finish
- 304 (Internal) Grade Stainless Steel Clamps
- 500mm Standard Height
- Rigid, Modern Design
- Easy To Clean
- Easy To Install
- Made To Measure Option
- Number Of Clamps Is Dependent On Panel Size




RAILS Durable multipurpose handrail

Durable and strong, the Prestige multipurpose handrail offers a highquality stainless-steel rail for various uses. This high-quality bespoke rail is suitable for indoor and outdoor use and is ready for you to install.

Our multipurpose grab rails are designed to increase safety and provide stability and support. They can help with mobility in the bathroom and all around the home.

Suitable for:

- Showers and wet rooms
- By the side of your toilet
- Entering and exiting your home
 Alongside ramps and stairs
- Door handles




ON-LEVEL Glass Balustrade System










Base Channel Material Aluminium Base Channel Finish Raw, anodised, stainless style, coloured. Available in any RAL colour. Please ask for details. Standard Balustrade Height 1100mm Glass Thickness 12 - 21.5mm **Glass Options** Clear, frosted or a choice of colours Base Channel Type 12 - 21.5mm Capping Finish Raw, anodised, stainless style, coloured Compatible Fixings Steel or concrete Maximum Glass Width 1500mm

Available in Side Fix. Please ask us about options.

Systems available tested up to 3KN. Please specify your KN and glass thickness requirements when placing your order.



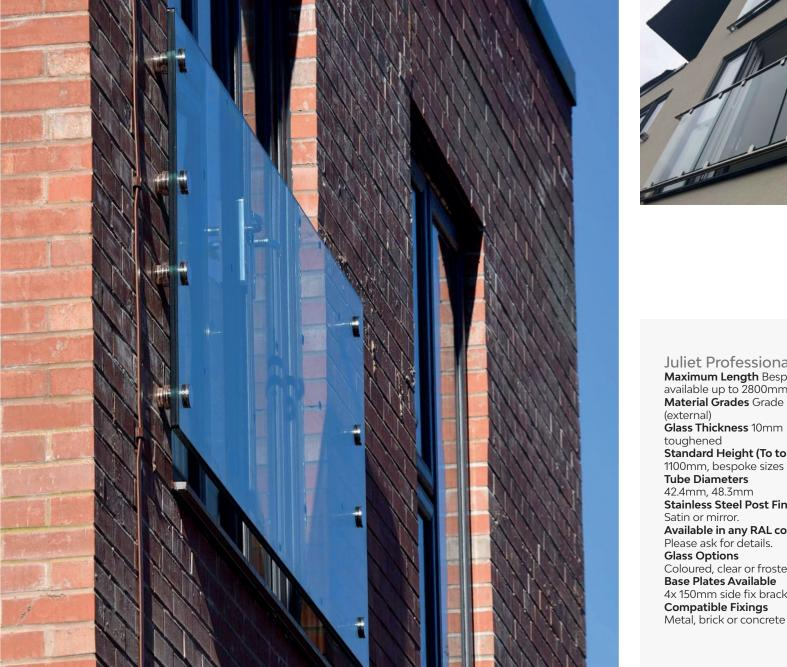
Flex-Fit Tool



Combi Tool

FLEXIFIT 1.0Kn





Juliet Professional

Maximum Length Bespoke sizes available up to 2800mm Material Grades Grade 316 Glass Thickness 10mm toughened Standard Height (To top of rail) 1100mm, bespoke sizes available Tube Diameters 42.4mm, 48.3mm **Stainless Steel Post Finishes** Satin or mirror. Available in any RAL colour. Please ask for details. **Glass Options** Coloured, clear or frosted **Base Plates Available** 4x 150mm side fix brackets Compatible Fixings

Juliet Button

Maximum Length Bespoke sizes available up to 3000mm Material Grades Grade 316 (external) Glass Thickness 21.5mm laminated Standard Height 1100mm, bespoke sizes available No. of Clamps per Glass Panel 6 minimum Stainless Steel Finishes Mirror. Available in any RAL colour. Please ask for details. Glass Options Frosted or clear Button Clamp Sizes 58mm diameter Compatible Fixings Metal, brick or concrete

SKYFORCE JULIET Balcony

Maximum Length

1200 - 3000mm Material Grade Aluminium Glass Thickness 10.76 - 21.52mm. Dependant on required length Standard Height 300 - 1200mm. Dependant on required length Finishes Aluminium raw, aluminium anodised, RAL glossy, RAL matt, RAL stealth black. Glass Options Coloured, clear or frosted Capping Finish Raw, anodised, stainless style, coloured Compatible Fixings Metal, brick or concrete, plastic, aluminium, wood.

Available in SkyForce Top & SkyForce Side. Please specify your required system and glass thickness when placing your order.



GLASS BUTTON System

G

KIII

13

Maximum Centres 1500mm Maximum Height 1100mm No. of Clamps per Glass Panel 6 minimum Compatible Fixings Steel or concrete Button Clamp Sizes 30mm diameter, 50mm diameter Stainless Steel Finish Mirror polished or brushed satin. Choice of RAL paint finish, prices will vary Glass Options Frosted (17.5mm and 21.5mm only) or clear Glass Thickness 15mm toughened, 17.5mm laminated, 21.5mm laminated

Canopy

Glass Thickness Bespoke Glass Sizes Available Bespoke Wall Track Material Aluminium Glass Type Toughened laminated Compatible Fixings Resin and thread Wall Track Finish Satin

Needs fixing to steel or concrete plinth - not suitable for wood or brick.



OUR BALUSTRADE RANGE

YOUR LOCAL STOCKIST



E: enquiries@tpltrade.co.uk Web: www.tpltrade.co.uk

> We offer a bespoke range which can be quoted on an individual basis. Please contact us for more details.