



GRP COMPOSITE DOORS

the perfect entrance to your home


Home Sweet Home...

First impressions count, so why not make a statement about you and your home

With over 50 outstanding door styles, numerous glazing options, 256 door colour combinations and the choice of a matching or contrasting door frame colour, the choice is endless. Add to this a range of elegant colour co-ordinating furniture in styles that will only enhance your chosen design.

If you really wanted to make a statement about you and your individuality you could choose to have your door in a bespoke RAL colour and make it totally unique to you.

- ✓ Thermally efficient reinforced GRP door core
- ✓ Door U-value's as low as 1.0 W/m2K
- ✓ 256 internal / external door colour combinations
- ✓ 1000's of bespoke RAL door colour choices
- Sculptured or chamfered door frame
- ✓ High security auto-fire multi-point locking system
- British Standard 3 Star Kitemarked, Sold Secure Diamond Standard euro cylinder
- ✓ Fully accredited to and passed to PAS-24: 2022 security standard
- Secured by Design option available
- ✓ £5000 Guarantee against break-in #



WHATS INSIDE


Cover Page 1 Introduction 2 Door Styles 3 - 28 Traditional Designs 29 - 30 Contemporary Designs 31 - 33 Urban Designs 34 Solid Designs 35 Side Panels 36 Locks & Security 37 - 38 Hardware 39 Outer Frames 40 Edge Band Colours 41 - 42 Glass Options

1000's of bespoke RAL colour doors available on request





The Clumber



A traditional half-glazed door with a stylish range of double or triple glazed glass designs. Also available with an integral blind or Georgian Grill cassette.

Decorative Glass Options



Black Fusion**

Dream Bevels

Zinc Art Abstract*



Blue Crystal Harmony

Georgian Grill

Zinc Art Elegance*

















Zinc Art Simplicity*



*This range of triple glazed designs encapsulate traditional bevels and obscure glass patterns inside a clear sealed unit and can not be modified or changed. **The satin backing glass is an integral part of the design and can not modified or changed.

Glacier**

The Caunton

An arched door design available with a Georgian Grill cassette or a range of stylish double and triple glazed glass designs.

Decorative Glass Options



Dream Bevels

Zinc Art Abstract*

Georgian Grill

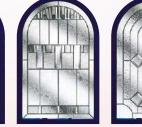
Zinc Art Classic*




















Square Lead



The Caunton Colour - Blue Glass - Blue Crystal Bohemia

RAL 9016 WHITE **RAL 9001** CREAM

RAL 7001 RAL 7016 ANTHRACITE

GREY

RAL 6009 GREEN

RAL 3011

RAL 5011 BLUE

RAL 7015 SLATE GREY

RAL 8001 GOLDEN

ROSEWOOD

RAL 8022 BLACK BROWN RAL 9011

RAL 7038 AGATE GRE PEBBLE

BLACK

*This range of triple glazed designs encapsulate traditional bevels and obscure glass patterns inside a clear sealed unit and can not be modified or changed. **The satin backing glass is an integral part of the design and can not modified or changed.

Zinc Art Elegance*

Victorian Border**



The Maple Square

Our most popular door featuring two vertical panes of glass with the option of double or triple glazed designs. Decorative Glass Options



RAL 6009 GREEN RAL 3011

RAL 7016

RAL 9016 WHITE

RAL 9001

CREAM

RAL 5011 BLUE RAL 7015

SLATE GREY

IRISH OAK RAL 8001 <u>GOLD</u>EN

ROSEWOOD RAL 8022 BLACK BROWN

RAL 9011

BLACK RAL 7038 GATE GREY RAL 7032 PEBBLE



The Maple Colour - Rosewood Glass - Brass Art Clarity*





The Maple Eyebrow

This variant of our most popular design incorporates raked cassettes.

Decorative Glass Options



Zinc Art Abstract*

Satin


Zinc Art Flair*





Zinc Art Elegance*

Red Diamonds



 $\overset{}{\searrow}$

Zinc Art Finesse*

Clear Bevels



The Maple Eyebrow Colour - Red Glass - Zinc Art Elegance* RAL 9016 WHITE RAL 9001 CREAM

DUCK EGG BLUE RAL 7001

RAL 7016 ANTHRACITE GREY

CHARTWE GREEN

RAL 6009 GREEN

RAL 3011 RED

RAL 5011 BLUE

RAL 7015 SLATE GREY

OAK RAL 8001 GOLDEN

ROSEWOOD

RAL 8022 BLACK BROWN

RAL 9011 BLACK

RAL 7038 AGATE GRE RAL 7032 PEBBLE GREV

*This range of triple glazed designs encapsulate traditional bevels and obscure glass patterns inside a clear sealed unit and can not be modified or changed. **The satin backing glass is an integral part of the design and can not modified or changed.

Red Fusion



The Maple Arch





The Minster 1

A classic door style with a range of crescent shaped double and triple glazed glass design. This design is also available with a sunburst glazing cassette.

Decorative Glass Options

Crystal Bohemia

Zinc Art Clarity*

Saturn**



Black Coloured Fusion**



Sunburst Grill



Zinc Art Elegance*

Zinc Art Simplicity*

Blue Crystal Harmony

Zinc Art Flair*





Zinc Art Classic*







Zinc Art Finesse*



Victorian Border**

Glacier**



The Minster 1 Colour - Anthracite Grey Glass - Blue Coloured Tri Star

RAL 9016 WHITE RAL 9001 CREAM

RAL 7001

RAL 7016 ANTHRACITE GREY

RAL 6009 GREEN

RAL 3011

RAL 5011 BLUE

RAL 7015 SLATE GREY

RAL 8001 GOLDEN

ROSEWOOD

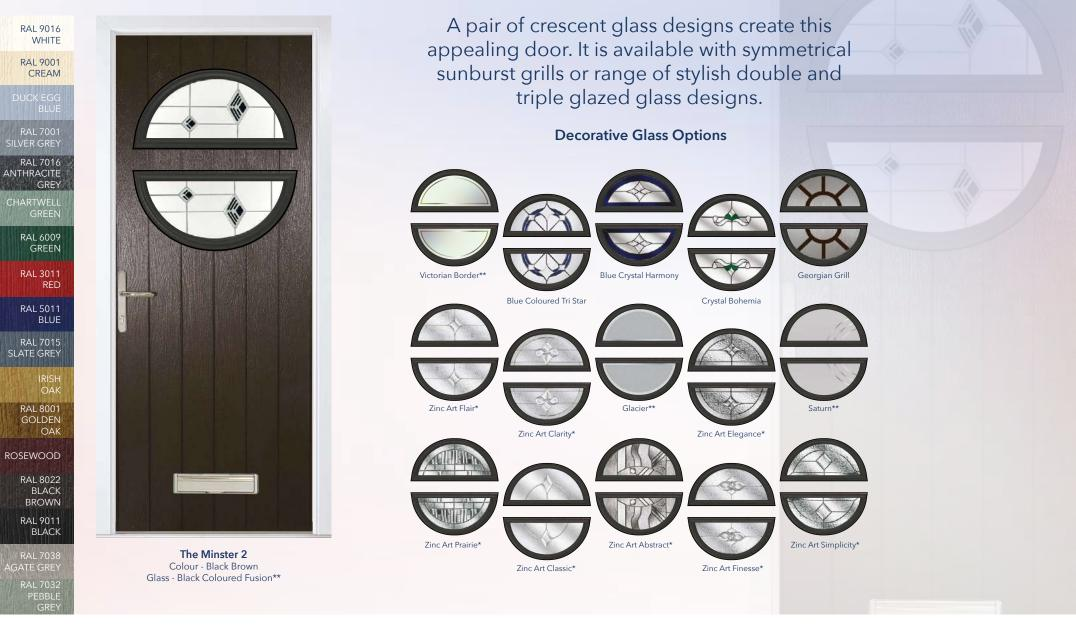
RAL 8022 BLACK BROWN RAL 9011 BLACK

PEBBLE





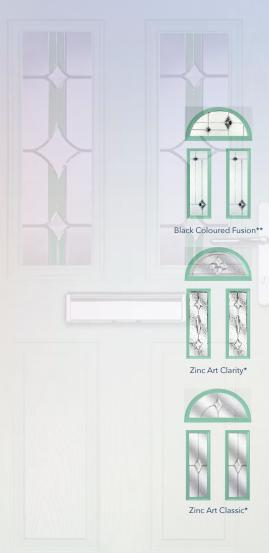
The Minster 2



00

The Minster 3

The addition of two matching vertical panes to the classic crescent design.







Glacier**

Zinc Art Abstract*

























n (T

Zinc Art Flair*

Zinc Art Prairie*



The Minster 3 Colour - Chartwell Green Glass - Green Coloured Tristar



RAL 7001

RAL 7016 ANTHRACITE

GREY CHARTWELL

RAL 6009 GREEN

RAL 3011

RAL 5011 BLUE

RAL 7015 SLATE GREY

IRISH OAK RAL 8001 GOLDEN


ROSEWOOD

RAL 8022 BLACK BROWN RAL 9011 BLACK

PEBBLE



The Rufford 2



The Rufford Colour - Rosewood Glass - Brass Art Clarity* Traditional Edwardian door design with two matching rectangles of double or triple glazed glass designs.

Decorative Glass Options











Black Coloured Fusion** Victorian Border **



Crystal Bohemia





Zinc Art Elegance*









*This range of triple glazed designs encapsulate traditional bevels and obscure glass patterns inside a clear sealed unit and can not be modified or changed. **The satin backing glass is an integral part of the design and can not modified or changed.



Diamond Lead

Zinc Art Abstract*

Zinc Art Flair*

Glacier**

Zinc Art Classic*

Zinc Art Simplicity*

Grey Crystal Harmony

Bullion





Zinc Art Finesse*



Zinc Art Prairie*

The Rufford 4





Brass Art

Zinc Art

Finesse*

Clarity*

Black Coloured

Fusion**

Victorian

Border**

Green Coloured Red Crystal

Diamonds

Zinc Art

Abstract*

Harmony

Zinc Art

Classic*



New Orleans

Rose Gold*

Zinc Art

Prairie*



The Rufford 4 Colour - Silver Grey Glass - Zinc Art Elegance* RAL 9016 WHITE RAL 9001 CREAM

DUCK EGG BLUE RAL 7001

SILVER GREY RAL 7016 ANTHRACITE

GREY CHARTWEL GREEN

RAL 6009 GREEN

RAL 3011 RED

RAL 5011 BLUE

RAL 7015 SLATE GREY

RAL 8001 GOLDEN

ROSEWOOD

RAL 8022 BLACK BROWN RAL 9011

RAL 7038 AGATE GRE RAL 7032 PEBBLE

BLACK



*This range of triple glazed designs encapsulate traditional bevels and obscure glass patterns inside a clear sealed unit and can not be modified or changed. **The satin backing glass is an integral part of the design and can not modified or changed.

Zinc Art

Flair*

Diamond Lead

Glacier**

Zinc Art

Simplicity*

The Tuxford





The Tuxford 3





The Fully Glazed



75

The Halam





The Kelham



Colour - Golden Oak Glass - Brass Art Gallery A half-glazed cottage door with a stylish range of double or triple glazed glass designs. Also available with an integral blind or Georgian Grill cassette.

Decorative Glass Options



Brass Art

Clarity*

Dream Bevels

Victorian Border**









Integral Blind Unit

Clear glass only

Blue Crystal

Clear Bevels Diamond Lead







Georgian Grill



Abstract*

Glacier**



Zinc Art

Elegance*

Green Crystal

Bohemia

Zinc Art Prairie*





*This range of triple glazed designs encapsulate traditional bevels and obscure glass patterns inside a clear sealed unit and can not be modified or changed. **The satin backing glass is an integral part of the design and can not modified or changed.

Black (Coloured) Black (Coloured) Diamonds

Fusion**

Harmony



The Wellow 2

Two matching glazed areas in the cottage style door for a modern appearance.

Decorative Glass Options





Red Fusion**







Glacier**

Bullion** Green Diamond Victorian Border** Crystal Bohemia







Zinc Art



Zinc Art Finesse*







Zinc Art

Simplicity*





The Wellow 2 Colour -Irish Oak Glass - Crystal Bohemia RAL 9016 WHITE **RAL 9001**

CREAM

RAL 7001

RAL 7016

ANTHRACITE GREY

RAL 6009

GREEN

RAL 3011

RAL 5011 BLUE

RAL 7015 SLATE GREY

IRISH OAK RAL 8001 GOLDEN OAK

ROSEWOOD

RAL 8022 BLACK BROWN RAL 9011 BLACK

PEBBLE



*This range of triple glazed designs encapsulate traditional bevels and obscure glass patterns inside a clear sealed unit and can not be modified or changed. **The satin backing glass is an integral part of the design and can not modified or changed.

Satin**



Abstract*

Zinc Art

Elegance*

New Orleans

Rose Gold*



The Wellow 3



The Wellow 3 Colour - Black Glass - Bullion

The cottage style door with three matching glazed areas that can be in the centre, left or right side of the door.

Decorative Glass Options





Crescent**



Bullion**











Blue Fusion**



Glacier**



Satin**





Zinc Art

Abstract*





Elegance*



Finesse*





Zinc Art Prairie*

Square Lead



Simplicity*









Victorian Border** Green Diamond

The Wellow 4

One of our most popular cottage style doors features 4 matching glass areas that can be central to door or positioned on the left or right.

Decorative Glass Options



Green Fusion**



Crescent**

Glacier**





Victorian Border**















Zinc Art Elegance*





Satin**





SinSpinipiticity*

Zinc Art

Abstract*





Rosecold*old*



The Wellow 4 Colour -Red Glass - Blue (Coloured) Diamond



RAL 6009

GREEN RAL 3011

RAL 5011

BLUE

OAK

RAL 7015 SLATE GREY

IRISH OAK RAL 8001 GOLDEN

ROSEWOOD

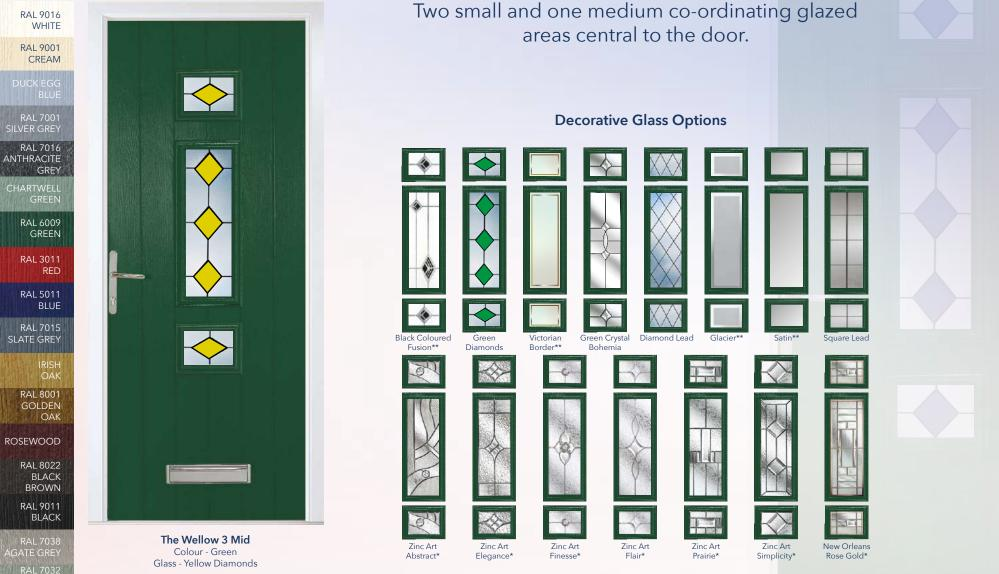
RAL 8022 BLACK BROWN RAL 9011 BLACK

PEBBLE





The Wellow 3 Mid



GREY

RAL 6009 GREEN

RAL 5011

SLATE GREY

GOLDEN ROSEWOOD

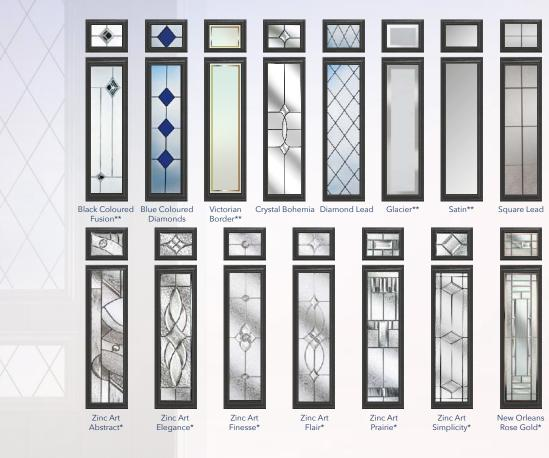
> RAL 8022 BLACK BROWN RAL 9011 BLACK



The Wellow 3 Long

Two small and one large glazed area with co-ordinating glass designs.

Decorative Glass Options





Colour - Antheracite Grey Glass - Diamond Lead

RAL 9016 WHITE RAL 9001

CREAM

RAL 7001

RAL 7016 ANTHRACITE GREY

RAL 6009 GREEN

RAL 3011

RAL 5011 BLUE

RAL 7015 SLATE GREY

RAL 8001 GOLDEN

OAK ROSEWOOD


RAL 8022 BLACK BROWN

RAL 9011 BLACK

PEBBLE



The Wellow 5 Curve



Five rectangle apertures positioned to create a stylish concave or convex crescent of matching glazed areas.

Decorative Glass Options



Bullion**

Satin**

Zinc Art Prairie*









Square Lead

Victorian Border** Crystal Bohemia









Zinc Art Abstract*

Zinc Art Elegance*





Zinc Art Simplicity*



New Orleans

Rose Gold*





The Normanton

A medium rectangle of glass in a cottage style door featuring stylish double or triple glazed designs.

Decorative Glass Options



Y I

Green Diamonds





Red Crystal

Harmony

Zinc Art

Finesse*





Glacier**



Satin**

Victorian

Border**

Zinc Art Flair*





Square Lead Zinc Art Abstract*

Zinc Art Prairie*







Zinc Art Classic*



New Orleans Rose Gold*



The Normanton Colour - Golden Oak Glass - New Orleans Rose Gold*

RAL 9016 WHITE

RAL 9001 CREAM

> UCK EGG LUE

RAL 7001 SILVER GRE RAL 7016

ANTHRACITE GREY CHARTWELL

RAL 6009 GREEN

RAL 3011 RED

RAL 5011 BLUE

RAL 7015 SLATE GREY

IRISH OAK RAL 8001

GOLDEN OAK

ROSEWOOD RAL 8022

BLACK BROWN RAL 9011 BLACK

RAL 7038 AGATE GRE RAL 7032 PEBBLE GREY

*This range of triple glazed designs encapsulate traditional bevels and obscure glass patterns inside a clear sealed unit and can not be modified or changed. **The satin backing glass is an integral part of the design and can not modified or changed.

Zinc Art Simplicity*



The Normanton 2





RAL 9016 WHITE

RAL 9001 CREAM

ROSEWOOD RAL 8022 BLACK BROWN RAL 9011 BLACK

> AL 7038 SATE GREY RAL 7032 PEBBLE



The Normanton Square

A larger rectangle of glass in the cottage style door allowing a wider range of glazed designs to be offered.

Decorative Glass Options (See Maple Glass Options)



BlackFusion**

Crystal Bohemia



Vortex

Zinc Art Prairie





New Orleans Rose Gold



Sphere**





The Normanton Square Colour - Silver Grey Glass - Zinc Art Clarity*



RAL 6009 GREEN

RAL 3011 RED

RAL 5011 BLUE

RAL 7015 SLATE GREY

OAK RAL 8001 GOLDEN

OAK

ROSEWOOD

RAL 8022 BLACK BROWN RAL 9011 BLACK

RAL 7038 AGATE GRI RAL 7032 PEBBLE GREY

*This range of triple glazed designs encapsulate traditional bevels and obscure glass patterns inside a clear sealed unit and can not be modified or changed. **The satin backing glass is an integral part of the design and can not modified or changed.

Zinc Art Simplicity

Glacier**



The Langwith





The Granby

A modern variation of the cottage style door. The glazing can be reversed to start on the left or right side of the door.


Decorative Glass Options











Bullion**

Yellow Diamond

Victorian Border ** Crystal Bohemia



Glacier**

Diamond Lead

Zinc Art

Finesse*



Square Lead



Zinc Art

Elegance*

Zinc Art Abstract*



Satin**





Zinc Art

Simplicity*









The Granby Colour - Chartwell Green Glass - Blue (Coloured) Diamond

RAL 9016 WHITE **RAL 9001** CREAM RAL 7001 RAL 7016 ANTHRACITE GREY

RAL 6009 GREEN

RAL 3011 RAL 5011

BLUE

RAL 7015 SLATE GREY

RAL 8001 GOLDEN

OAK ROSEWOOD

RAL 8022 BLACK BROWN

RAL 9011 BLACK

PEBBLE

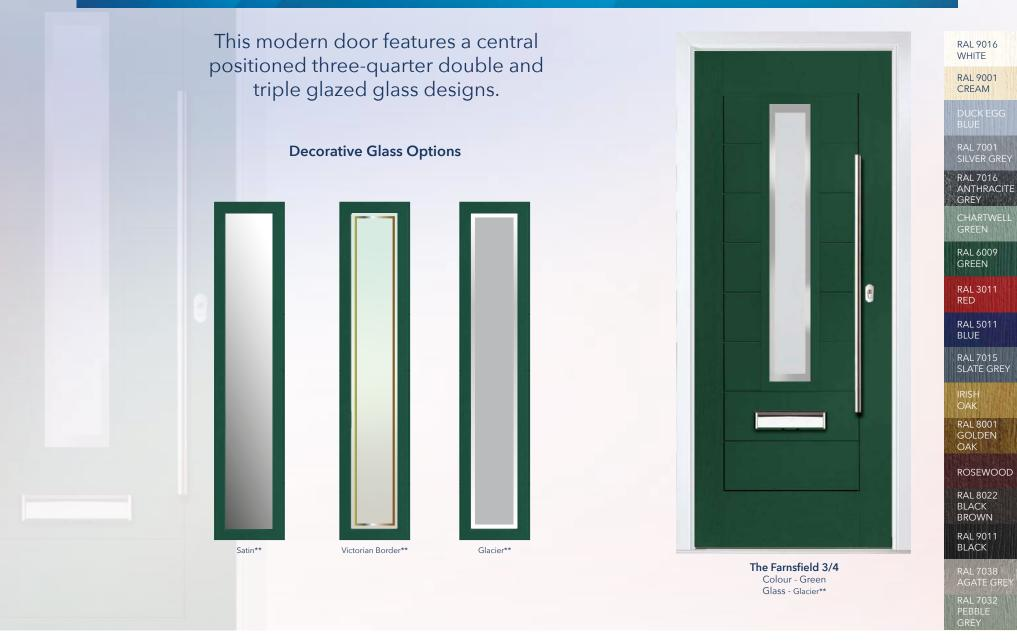


The Farnsfield





The Farnsfield 3/4





The Urban Wellow 5 Curve



A crescent of silver Urban square cassettes surrounding a range of stylish glass designs. The crescent can be concave or a convex formation to create a modern design.

Decorative Glass Options





Yellow Diamond



New Orleans Rose Gold*



Satin**



Crystal Bohemia

RAL 7 PEB G



Diamond Lead


Victorian Border**

The Urban Halam





The Urban Wellow 4





Solid Designs





Side Panels

RAL 9016 WHITE RAL 9001 CREAM RAL 7001

RAL 7016 ANTHRACITE GREY

> RAL 6009 GREEN RAL 3011


> RAL 5011 BLUE

RAL 7015

SLATE GREY RAL 8001

ROSEWOOD

RAL 9011 BLACK



For wide entrances a glazed side frame can be coupled to the door. To truly enhance your chosen door why not have a matching side panel to your specification.







Locks & Security

Auto-Fire Multi Point Lock Heritage

Standard



Our doors feature high security Auto-Fire locking technology which removes the requirement of lifting the handle to engage the 20mm security deadbolts. This ensures our doors are easy to operate and only require the turning of the key or thumb-turn to lock the door and secure your home.

Optional Thumb Turn Euro-Cylinder

For easy operation we also offer the option of an internal thumb-turn cylinder to replace the key.

The Thumb Turn ensures exit from your home can be done quickly in the event of a fire without the requirement to find a key. However, unlike other Thumb Turn cylinders which go into permanent lockdown mode after an attempted break-in. Our Thumb Turn features a push button to disable the lockdown mode and ensures a guick and safe exit from your home

Al Secure Home Owner Guarantee



Our lock manufactures are so confident in their products and the strength of our composite doors they have combined their individual break-in guarantees. In the event of a burglar gaining entry to your home through failure of their products they will pay you, the homeowner £5000

Standard Heritage

Key Position

High Security Euro-Cylinder

The BSI 3 Star Kitemark, Sold Secure Diamond Standard Euro Cylinder offers maximum protection against all forced methods of attack ranging from snapping, drilling, plug-extraction, picking and bumping.

It's also engineered with a sacrificial point. When tampered with externally sets an interlocking cam mechanism into action and goes into lockdown mode.







ANTI-SAW

Complete with 5 keys

This card certifies the quality and authenticity of this product. Go to our website and register for your 10 YEAR WARRANTY on BREAK IN GUARANTEE. You can also sign up for APECS KEY SECURE to ensure your home is protected to the high

www.apecs.co.uk YEAR

Everyone of our doors comes complete with 5 keys and the 10-year warranty registration card as standard.

#Follow the registration instructions to activate your warranty guarantee and order extra keys as required.





Al Secure



RAI 9016

WHITE

RAL 9001 CREAM

RAL 7001

RAL 7016

RAL 6009 GREEN

RAL 3011

RAL 5011

RAL 7015

RAL 8001

GOLDEN

ROSEWOOD

RAL 8022

RAL 9011

BLACK

PEBBLE

BLACK BROWN

OAK

SLATE GREY

BLUE

ANTHRACITE GREY

Hardware

We offer a stylish range of high-quality hardware as standard but this can be further enhanced by choosing the heritage or architectural range. If you live near the coast, it may be worth investing in the stylish Sweet range which comes with a 20-year anti-corrosion guarantee.



RAL 9016



RAL 6009 GREEN

RAL 3011 RED

RAL 5011 BLUE RAL 7015

RAL 8001

OAK ROSEWOOD RAL 8022

BLACK BROWN RAL 9011

BLACK



Deluxe Hardware

Bar Handles & Accessory Range



Secured By Design

All of our doors are manufactured using high security locks as standard and have been tested to PAS024 :2022.



Official Police Security Initiative

With a few simple additions such as laminated glass, TS003 door chain, a spy hole and a TS008 letterplate cowl they can then achieve Secured by Design; which is the police preferred specification.

Visit their website for more information. www.securedbydesign.com



RAL 9016 WHITE RAL 9001

CREAM

RAL 7001 SILVER GR

RAL 7016 ANTHRACITE GREY

CHARTWELL GREEN

RAL 6009 GREEN

> RAL 3011 RED

> RAL 5011 BLUE

RAL 7015 SLATE GREY

OAK RAL 8001

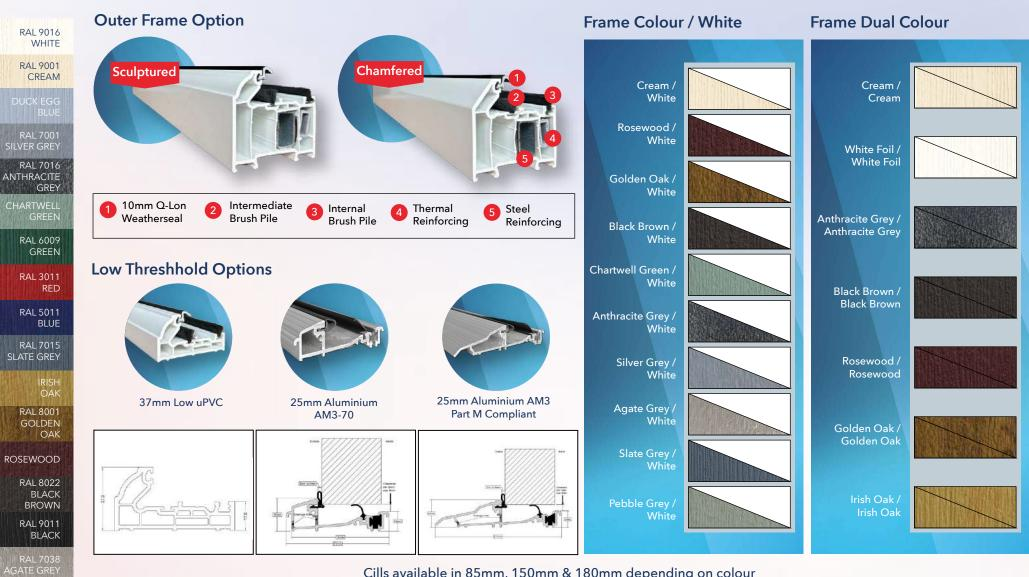
GOLDEN OAK

ROSEWOOD

RAL 8022 BLACK BROWN RAL 9011

BLACK RAL 7038 AGATE GRI RAL 7032 PEBBLE

Outer-Frame



Cills available in 85mm, 150mm & 180mm depending on colour

Door Edge-band Colours

We believe the quality of our doors should never be compromised



White Grained

All of our doors are finished on all 4 sides by a colour co-ordinating or grained edge-band to ensure the appearance of your door is maintained, even when the door is open.

This aesthetically pleasing finish to your door is also 100% moisture resistant and will ensure your door retains its appearance and finish.

White grained edge-band comes as standard but where doors are open out or coloured internally this will be changed to the most sympathetic colour match possible.



ish Oak	RAL 9001 CREAM
	DUCK EGG BLUE
	RAL 7001 SILVER GRE
	RAL 7016 ANTHRACIT GREY
	CHARTWEL GREEN
sewood	RAL 6009 GREEN
	RAL 3011 RED
	RAL 5011 BLUE
	RAL 7015 SLATE GRE`
Black	IRISH OAK
	RAL 8001 GOLDEN OAK
	ROSEWOO
	RAL 8022 BLACK BROWN
	RAL 9011 BLACK

RAL 9016

WHITE

RAL 7038 AGATE GRE RAL 7032 PEBBLE GREY



Decorative Glass Options

Decorative Glass

RAL 9016 WHITE

RAL 9001 CREAM

DUCK EGG BLUE

RAL 7001 ILVER GREY RAL 7016

RAL 7016 ANTHRACITE GREY

> HARTWELL GREEN

RAL 6009 GREEN

RAL 3011 RED

RAL 5011 BLUE RAL 7015

SLATE GREY IRISH OAK

> RAL 8001 GOLDEN OAK

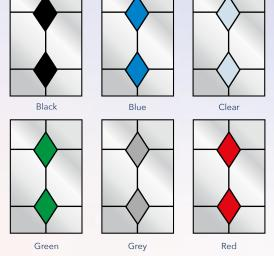
ROSEWOOD

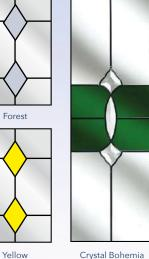
RAL 8022 BLACK BROWN RAL 9011 BLACK

RAL 7038 GATE GREY RAL 7032 PEBBLE GREY




Coloured Diamond, Crystal Bohemia & Crystal Harmony are available in the following Colours





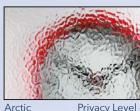


Fusion Glass Options



Backing Glass

For our glass designs that allow you to choose the blacking glass, we offer 20 different options, Ranging from a privacy (obscurity) level of 1 to 5, with 5 being the most obscure.



Privacy Level 4



Contora Privacy Level 4



Autumn

Florielle

Pelerine

Taffeta

Privacy Level 3

Privacy Level 4



Chantilly



Privacy Level 3



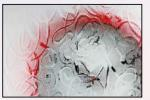
Mayflower Privacy Level 4







Charcoal Privacy Level 4



Everglade Privacy Level 5

Privacy Level 2



Minster

Satin











RAL 9016 WHITE RAL 9001

CREAM

RAL 7001

RAL 7016

RAL 6009 GREEN RAL 3011

RAL 5011 BLUE RAL 7015

SLATE GREY

IRISH OAK

RAL 8001 GOLDEN OAK

ROSEWOOD


RAL 8022 BLACK BROWN RAL 9011 BLACK

PEBBLE

GREY

ANTHRACITE







Privacy Level 4

Oak



Sycamore Privacy Level 2







Privacy Level 2

Privacy Level 1













Tel: 01332 412002 Email: enquiries@tpltrade.co.uk Web: www.tpltrade.co.uk

SOLIDCORE GRP Collection www.solidcoredoors.co.uk

All the information in this brochure is provided for guidance only and is given in good faith, but without warranty or guarantee of any kind, whether implied or expressed. Our policy is to continually improve products, therefore methods, material and changes of specification may be made from time to time without prior notice.

Version: 1.1 - 09/08/2023